Delivering on The Children's Plan

Safe from Bullying

in play and leisure provision



Contents

Introduction	3
The context	5
What is bullying?	5
Bullying in play and leisure activities	9
Why is it important to tackle bullying in play and leisure activ	ities? 9
Bullying and the wider Staying Safe Agenda	9
How can bullying be stopped?	10
Preventing bullying	11
Leadership	11
Policies	12
Communication	13
Training	13
Partnership	15
Partnership with fathers, mothers and carers	15
Environment	15
Responding to bullying	16
Support the young person who is bullied	16
Change the emotional environment	17
Work with the bullying child or young person	17
Monitor and record	18
Responding to serious or persistent bullying	19
How do we know our actions have been successful?	20
Further information, advice and support	21

2 Safe from Bullying in play and leisure provision

Introduction

'I don't go to the playground because I'm scared of some people – they chase us off and ask us for money. It happens a lot so now I'm not allowed to go.' Girl 9

Young people say bullying is among their top concerns. Bullying can make the lives of victims a misery; it can undermine their confidence and self esteem and can destroy their sense of security.

Bullying can have a life-long negative impact.¹ It makes it difficult for young people to learn and can have a lasting detrimental effect on their life chances. Young people who have been bullied can become anxious and withdrawn, depressed or aggressive. Some turn to substance misuse as a way of dealing with the emotional impact of bullying.² At worst bullying has been a factor in suicide.³

Bullying can happen anywhere. Young people who are badly bullied in school are more likely than others to be bullied both in and out of school.⁴ Cultural, sport and play activities are no exception – in a recent survey, more than one in five young people questioned said they had been bullied in sport.⁵ To tackle bullying successfully, the whole community and all services for young people need to work together to change the culture so that bullying is unacceptable.⁶

The government has made tackling bullying a key priority. This guidance outlines what bullying might take place in play and leisure activities, and the steps that can be taken to prevent bullying happening in the first place, and to respond effectively when bullying does occur. It is part of a suite of guidance⁷ on preventing bullying outside of schools that includes guidance on tackling bullying in:

- Youth activities
- Extended services in and around schools

7 Available at: http://www.everychildmatters.gov.uk/resources-and-practice/IG00363/

¹ Olweus, D. (1994) Bullying at school: Long term outcomes for victims and an effective school-based intervention program. In L.R.Huesmann (Ed.) Aggressive behaviour: Current perspectives.PP97-130 New York, Plenum Press.

² Katz, A., Stockdale, D and Dabbous, A. (2002) Islington & You; Katz, A, (Young Voice) Buchanan, A & Bream, V.(University of Oxford, Centre for Research into Parenting and Children). (2001) Bullying in Britain: Male bullies are twice as likely to use alcohol and three times more likely to use an illegal drug 'to relieve stress' than peers, 13% of bullies vs. 9% of peers said they felt pressurised into using illegal drugs.

³ Hawker, D.S.J., & Boulton, M J. (2000) Twenty years research on peer victimisation and psychological maladjustment: A Meta-analysis review of cross- sectional studies. *Journal of Child Psychology and Psychiatry*.

⁴ Hayden C (2008) Staying Safe and Out of Trouble: University of Portsmouth ;Safe To Play (2008).

⁵ Cambridgeshire Bullying in Sports Survey.

⁶ National Crime Prevention Strategy, Canada. Bullying prevention In Schools section 2.5 Findings that interventions were more successful when the whole community was involved. http://www.publicsafety.gc.ca/res/cp/res/bully-eng.aspx.

- Journeys and public transport
- FE Institutions, and
- Children's Homes

Each of these guidance documents is designed to be used in conjunction with a set of training resources. Because we know that bullying can follow young people between different settings, this suite of guidance also includes guidance for local authorities and others who are in a position to coordinate anti-bullying activities at a local level.

This suite of guidance builds on the existing guidance on bullying in schools: 'Safe To Learn'⁸, a suite of materials which includes supplementary guidance on racist bullying, homophobic bullying, cyberbullying and bullying involving children and young people with Special Needs and disabilities, and will shortly include bullying related to gender and gender identity. Although Safe to Learn focuses on tackling bullying in school, it contains detailed information on tackling different forms of bullying, which may be useful to staff working in play and leisure activities.

Who is this guidance intended for?

Staff and volunteers in leisure centres, play provision, the cultural and sporting workforce, and voluntary management committees and Trustees for these activities.

"Play England welcomes this guidance as a valuable tool for all those working in play and other outof-school provision and public open space. It will enable them to address the problem of bullying and support all children and young people in enjoying their freedom to play."

Play England

This guidance is also supported by the Anti-Bullying Alliance, 4Children, Action for Children, EACH (Educational Action Challenging Homophobia) and Childnet International.

The context

What is bullying?

Bullying is behaviour, usually repeated over time, that intentionally hurts another individual or group, physically or emotionally. One person or a group can bully others.

How does bullying differ from banter?

- There is a deliberate intention to hurt or humiliate.
- There is a power imbalance that makes it hard for the victim to defend themselves.
- It is usually persistent.

Occasionally an incident may be deemed to be bullying even if the behaviour has not been repeated or persistent – if it fulfils all other descriptions of bullying. This possibility should be considered, particularly in cases of sexual, sexist, racist, or homophobic bullying and when young people with disabilities are involved. If the victim might be in danger then intervention is urgently required.

What forms does bullying take?

Bullying includes: name-calling; taunting; mocking; making offensive comments; kicking; hitting; pushing; taking belongings; inappropriate touching; producing offensive graffiti; spreading hurtful and untruthful rumours; or always leaving someone out of groups. It is also bullying when a young person is pressured to act against their will by others.

Bullying can sometimes take the form of harassment. This is defined as unwanted conduct which violates a person's dignity or creates an intimidating, hostile, degrading or humiliating environment.

Increasingly, bullying is happening through new technology. This can involve sending inappropriate, or hurtful text messages, emails, instant messages, or posting malicious material online (e.g. on social networking websites), or sending or posting offensive or degrading images and videos.

'Cyberbullying', as it is often called, might take the form of 'real world' bullying being played out online. Situations may be deliberately engineered in order to photograph someone in a humiliating way and circulate this online. It can be particularly insidious, because of the potential to follow young people wherever they are, including play and leisure activities.

Bullies may pick on someone for no apparent reason, seizing on some aspect of the victim's appearance, or personality as an excuse to bully them. This kind of 'mindless' bullying may be seen as 'harmless' fun by the perpetrators, but not by the victim. However, bullying may also take the form of singling out a young person because they belong to a particular group. The following sections cover different types of prejudice-based bullying in no particular order.

Racist and religious bullying

Racist bullying can be defined as 'A range of hurtful behaviour, both physical and psychological, that makes a person feel unwelcome, marginalised, excluded, powerless or worthless because of their colour, ethnicity, culture, faith community, national origin or national status'⁹.

No young person should be made to feel inferior because of their background, culture or religion. Forms of racism which are the result of ignorance are nevertheless hurtful to the recipient and other members of that group. It is vital that all young people are valued and learn to respect others. Adults should make their stance on racist behaviour clear to all young people so as to discourage racist behaviour and to encourage reporting if it does take place.

Under the Race Relations (Amendment) Act 2000, all public bodies have a duty to eliminate discrimination, promote equality of opportunity and promote good race relations. Tackling racist bullying is a key part of fulfilling this duty.

Sexual, sexist and transphobic bullying

Sexual bullying includes any behaviour, whether physical or non-physical, where sexuality is used as a weapon by boys or by girls. It can be carried out to a person's face, behind their back or by use of technology. Sexist bullying refers to bullying simply because the victim is a girl or a boy, based on singling out something specifically genderlinked. Transphobic bullying refers to bullying because someone is, or is thought to be, transgender.

While young people may express an acceptance of sexual/sexist or transphobic insults because they are widely used, such insults are often used to bully someone.¹⁰ Inappropriate touching can also be a form of bullying and harassment, and may escalate into abuse. Similarly, 'jokes' about sexual assault, or rape, if unchallenged, can create an atmosphere in which this behaviour is seen as more acceptable.

One in five young people say that insulting sexual language is used 'often'. 16% of those surveyed for a BBC Panorama programme reported that they were often bullied about how they look. A minority (11%) believed that forcing someone to do something sexual against their will is 'mostly OK'. 23% of young people surveyed said they had experienced jokes about assault or rape on social networking sites. 20% of those who had experienced sexual bullying told nobody.¹¹

Homophobic bullying

Homophobic bullying targets someone because of their sexual orientation (or perceived sexual orientation). It can be particularly difficult for a young person to report, and is often directed at them at a very sensitive phase of their lives when identity is being developed. What might be called banter can be deemed harassment if it is at the expense of someone's dignity and meant

⁹ Bullying Around Racism, Religion and Culture: http://www.teachernet.gov.uk/docbank/index.cfm?id=10444.

¹⁰ Young Voice and Youthworks survey for BBC Panorama: more than one in five said these insults were 'often' used against them and a further 14% said it happened 'all the time'. The concern is that young people may come to see it is acceptable. More than one in four thought it was acceptable.

¹¹ Survey for BBC Panorama programme 5th January 2009 by Young Voice.

offensively. The term 'gay' as an insult is unacceptable and should always be challenged, as such use can create an atmosphere in which a young person feels denigrated and even hounded. The term 'gay' is sometimes used as a proxy for racist or disablist bullying because young people may believe they can get away with using these words in an abusive way, whereas racist insults would be challenged by staff.¹²

Adults can find homophobic bullying difficult to challenge, but some excellent resources are available¹³. If homophobia is approached as a rights issue – by arguing the case that everyone has a right to be and feel safe – young people are usually more receptive¹⁴.

Homophobic bullying has been shown to have an extremely damaging impact, with depression, suicidal thoughts and self harm reported.¹⁵

Regulations made under the Equality Act 2006 outlaw discrimination on the grounds of sexual orientation in the provision of 'goods and services', including those provided by public bodies. The Employment Equality (Sexual Orientation) Regulations 2003 also place a duty on employers to protect all staff against discrimination or harassment on the grounds of their sexual orientation.

Disablist bullying

Bullying involving young people with disabilities employs many of the same forms as other types of bullying, with name calling and pushing and shoving being common. Additional forms include:

- Manipulative bullying, where the perpetrator tries to get the victim to act in a certain way – do something they should not do – steal from a newsagent for example, when they may not be able to recognise that they should not do this.
- Bullying that exploits a particular aspect of a condition such as sensitivity to sensory stimuli, lights or sounds.
- Conditional friendship where the victim is 'allowed' to be in the friendship group only on certain conditions. These are intended to get the victim into trouble or to humiliate them and may put the victim in danger.
- Young people with disabilities also report persistent, seemingly 'low level' bullying from which there is no let up. Eventually the victim 'snaps'. This is commonly seen among young people on the Autistic Spectrum. They can become uncontrollably angry when this occurs, and some are then blamed by adults without looking at the full context behind their behaviour.
- Among young people with disabilities of various kinds a hierarchy can develop based on skills. Bullying can occur within such a hierarchy. For example the sighted may bully the unsighted.
- There are typically high levels of bullying between young people with emotional and behavioural difficulties, as well as bullying of them by others.

¹² Safe to Play (2008) – young people with SEN were significantly more likely than peers to say they had been called 'gay'. Survey of 4546 children in Dudley.

¹³ See http://www.everychildmatters.gov.uk/resources-and-practice/IG00363/


¹⁴ See Safe to Learn: Homophobic Bullying, Download 11: http://www.teachernet.gov.uk/docbank/index.cfm?id=11860.

¹⁵ Rivers I. (2000) Mullen 1999 Young Voice in association with Oxford University 1999.

Young people with disabilities report being bullied in playgrounds, on the street, on the bus and in shops or at college. Prejudice against them is evident in the primary years and is resistant to change in the secondary years.¹⁶ It should be addressed as early as possible.

In a recent Mencap survey, 8 out of 10 young people with a learning disability had been bullied, and 6 out of 10 said they had been physically hurt by bullying. Eight out of 10 were scared to go out because of bullying¹⁷. The Disability Discrimination Act 1995 makes it unlawful to discriminate against disabled persons in the provision of facilities and services.

Under the Disability Discrimination Act 2005, all public bodies have a duty to have regard to the need to eliminate discrimination and harassment on grounds of disability and promote positive attitudes towards disabled people. Tackling disablist bullying is a key part of fulfilling this duty.



Bullying in play and leisure activities

Play and leisure activities can help young people to work together, build confidence and resilience and develop team playing skills. But a few can find they are always left out or never picked as a partner. They can be humiliated by other young people or by an activity leader or coach. If permitted to continue, these situations can send a message to the group that bullying is acceptable.

Bullying and the fear of bullying can prevent children and young people from playing outside or moving around their neighbourhood. Some children do not play out because they are scared of being bullied¹⁸. In a survey by Young Voice (of approximately 2000 pupils) around a half of respondents who said they had been bullied 'a lot' said they were 'put off' going to places like youth or homework clubs, drama or music, Brownies/Scouts/guides, weekend or holiday clubs and adventure playgrounds by 'people who bully you'.¹⁹

In one survey, nearly half of secondary age young people who are badly bullied say they hardly ever use local parks or playgrounds. Children and young people were asked to give reasons why they did not use parks and playgrounds. Among those who reported being bullied 'a lot', 23% of primary age and 15% of secondary age said it is because 'they are scared by people who do go', whilst more than 1 in 5 primary and 1 in 10 of secondary respondents said it was because of being 'chased away or bullied by other children'.²⁰

Why is it important to tackle bullying in play and leisure activities?

Every young person should feel safe to play, learn and socialise. Whether in adventure playgrounds or leisure centres, every young person should be safe from victimisation and discrimination. Their journeys to and from these places should be free from fear and intimidation. No-one should suffer the pain and indignity that bullying can cause.

The Government's Play Strategy sets out plans to improve play opportunities across the country. It specifically cites tackling bullying as key to removing the barriers that prevent some children and young people from accessing play opportunities.

Bullying and the wider Staying Safe Agenda

Effective anti-bullying practice gives all children and young people the assurance that they are cared for in a safe and friendly environment. It upholds their fundamental right to be safe.

A group of girls made a special page on a social networking site on which they posted rumours and insults about another girl. They invited other people to take humiliating photos of her and add them to the site. They deliberately tried to have her left off the netball team by injuring her and giving her false practice times. Their campaign went on for several weeks. At one stage they beat her up while others filmed it on their phones. The police were called and the online material taken down. Mediators worked with all the girls. A counsellor worked with the victim.

20 Safe to Play (2008). Survey of 4546 children in Dudley.

¹⁸ Young Voice for Children's Society (2003) 'Your Space or Mine?'. Ages 7-18, 2578 respondents.

¹⁹ Islington & You 2002, Young Voice. Katz, A. Stockdale, D. Dabbous, A. Ages 10-16, 2062 respondents.

If children are being bullied, the achievement of all or any of the five Every Child Matters outcomes may be seriously undermined. Tackling bullying is mentioned explicitly under two of the Every Child Matters outcomes:

Outcome 2: Stay safe

• Aim: Children and young people need to be safe from bullying and discrimination.

Outcome 4: Make a positive contribution

 Aim: Children and young people are helped to develop positive relationships and choose not to bully or discriminate.

How can bullying be stopped?

Bullying can only be stopped through a combination of **prevention** and **response**. Preventative work is ongoing and sustained. It should provide consistency and a clear framework. When an incident occurs, a response is required to deal with the bullying behaviour and support the victim.

The next two sections of this guidance will outline the steps staff working in play and leisure can take both to prevent bullying and to respond to it when it occurs.



Preventing bullying

As with all steps we take to keep young people safe, it is better to intervene early to prevent harm than to wait for incidents to occur. This section sets out the different components of an effective strategy to prevent bullying.

Leadership

Tackling bullying is the responsibility of all who work with young people, but having a nominated 'anti-bullying lead' from within the staff team provides a focus for anti-bullying work. A member of staff should be nominated as the person who coordinates all anti-bullying activity. This leadership role should include responsibility for:

- Maintaining policies;
- Arranging training;
- Responding to bullying incidents;

- Ensuring that records are kept, and
- Linking with the local authority anti-bullying lead and other partners.

Ethos

'They took us to this adventure playground and we had to climb up this wall. I was really scared but they showed us how to help each other and I had to trust my friend would catch me if I fell. I was so proud that I did it, I climbed about as high as my knees.' Boy, 9, with disability

The ethos of play and leisure activities is key to creating an inclusive environment in which bullying is not tolerated. To create a welcoming, safe ethos:

Encourage values such as team spirit and respect.

Bystanders: an audience for bullying

When one person bullies another there is usually an audience and supporters who reinforce the bully. Bystanders can lend support to the bullying simply by watching. Research shows that 85% of bullying takes place with bystanders present.²¹ However, young people say they have wanted to help the victim, but felt they could not.²² Mobilise the group to remove the audience for bullying. Bystanders can be encouraged to walk away, get help and always tell a member of staff. They can befriend the victim or include that person in a group for safety. They should be advised not to tackle the bully physically.

11

²¹ Craig and Pepler (1997) O'Connell and others (1999).

²² Safe To Play (2008).

- Model fair and respectful behaviour and leadership.
- Challenge all forms of prejudice and promote equality.
- Discourage young people from colluding with bullying – bystanders and those who reinforce the bullying behaviour are contributing to it.

Adopting and displaying a charter of rights can help to make these principles clear.²³ See Training Resources for further suggestions about challenging prejudice and encouraging respect.²⁴

Policies

An anti-bullying policy is an important way for everyone to understand what behaviour is

acceptable, what is unacceptable and how bullying will be dealt with:

- Develop a written anti-bullying policy in line with, for example, your sport's governing body (see Training Resources).
- Involve young people in setting rules and developing policies.
- Ensure that the policy covers different kinds of bullying, (e.g. sexual bullying, cyberbullying and prejudice driven bullying).
- Publicise anti-bullying policies and rules. Make sure all young people and staff are fully aware of this policy and how it is put into practice – invite young people to design posters.

Case Study: Shropshire sports partnership

In Shropshire, the sports partnership – Energize Shropshire, Telford & Wrekin – developed an antibullying policy in conjunction with partner organisations, including Shropshire County Council, Borough of Telford & Wrekin, and other local councils and community organisations.

It offers sports facilities and providers, such as leisure centres and clubs, a framework and clear stepby-step guidelines on how to prevent and effectively manage bullying behaviour within their organisation. It also gives all children and vulnerable adults engaging in sport and physical activity in Shropshire the assurance that they are participating in a safe and friendly environment.

Commenting on the launch of their new Anti-Bullying Policy, Stephen Welti, Chairman of Energize Shropshire, Telford & Wrekin said, "The implementation of this policy is not simply another box organisations can tick, but is about the active adoption of a more positive, safer environment in which people participating in sport can feel assured that their well-being is a priority. It is up to all of us to declare zero tolerance on bullying and this policy is a real move forward towards stamping it out in sport and physical activity across Shropshire and Telford & Wrekin."²⁵

²³ Richardson. R. and Miles, B. 2008 Racist incidents and bullying in schools, Trentham Books An example of a charter of rights is given which may be adapted.

²⁴ See 3: What should an Anti-Bullying policy include

²⁵ www.shropshiretelfordwrekinsportspartnership.org.uk.

• Ensure that the policy is revised and updated regularly in consultation with young people.

Communication

Effective communication is key to create an environment where bullying is not tolerated.

- Make sure everyone knows what bullying is and what they can do if they see it or experience it, by providing regular training sessions for staff and discussing with children and young people.²⁶
- Make it clear that bullying and harassment are unacceptable, and set out what the consequences are for those who bully.
- Inform young people, parents and staff of the anti-bullying policy.
- Include a section on bullying in any welcome pack for young people or posters. Staff will also need a guide to the anti-bullying policy and procedures.
- Use and promote positive images and language. Positive images of disability and diversity celebrate difference and pride.
- Provide links to useful helplines, websites and local voluntary sector groups (see Training Resources)
- Communicate ideas and suggestions from young people via an ideas board or poster/ manifesto displays which convey the message that bullying is unacceptable

Training

The effectiveness of the anti-bullying policy will depend on how well staff are trained to tackle bullying. Advice on training is available in most regions of England through the Anti-Bullying Alliance. It can also be commissioned from a number of organisations (see Training Resources for more information). The Local Safeguarding Children Board and / or local authority antibullying lead may also be able to provide support and training, or train the anti-bullying lead to provide it themselves.

As a result of training, staff should:

- Understand the anti-bullying policy, and their role in implementing it.
- Know how to spot bullying, including understanding different types of bullying.
- Know how to respond appropriately if they witness bullying or young people report it.
- Know which partner agencies may be able to offer help and know how to access that help.

The anti-bullying lead should also consider whether there are specific training needs in the staff group. For example, staff may feel they need particular support in addressing homophobic bullying, or cyberbullying.

In order to respond effectively to bullying when it happens, it may be valuable to train key staff (e.g. the anti-bullying lead) in mediation, restorative justice, or conflict resolution techniques (see Training Resources). Young people can also play an important role in preventing bullying. This might include training young people as peer supporters or mediators (see Training Resources).

Practices

There are a number of practical steps that staff working in play and leisure can take to reduce the likelihood of bullying happening:

- Consult young people about bullying, whether they feel safe, and if there are places where they feel unsafe.
- Be vigilant if a young person has clothing or equipment damaged.
- Challenge all forms of prejudice.

It is also important to build the capacity of young people to respond to bullying themselves:

- Help young people to develop their own resilience and strategies for preventing bullying. These can include 'fogging' techniques such as deflecting the hurt or refusing to provide the reaction the bully hopes for.
- Make sure young people and parents/carers know how to report bullying.
- Train peer support for resolving conflicts.
- Build emotional resilience and well-being through activities. Group work that builds trust between the participants can reduce feelings of isolation, Drama and role-play can help make bullying incidents seem less intimidating and model effective responses.

Case Study: ChildLine working with sport

Outputs: a national anti-bullying programme with Premier Rugby; campaign to raise awareness of ChildLine; peer support training.

The ChildLine in Partnerships programme (CHIPS) is currently working with Premier Rugby on antibullying issues in an innovative partnership to reach out to young people, especially boys. Based in the 13 English rugby clubs in the Premier League the partnership is currently developing a national anti-bullying programme jointly using elements of rugby to explore issues of bullying, friendship and respect. This will target 780 schools and 23,400 children over two years.

A national anti-bullying campaign to include messages on anti-bullying and raise awareness of ChildLine as a source of help, especially to boys through promotion of Premier Rugby club websites, match day programmes and use of players as positive role models is also being implemented.

The work will then be extended through local anti-bullying work and peer support training.²⁷

- Encourage the language of decision making and negotiation. Ask open ended questions and avoid questions that invite a simple 'yes' or ' no' as this does not allow young people to explore the problem or describe issues of concern to them. Encourage young people to use a wide range of words to express how they feel, so that they can use language to resolve conflicts without bullying.
- Encourage young people to take part in structured meetings to discuss any concerns about bullying.

Partnership

An effective response to bullying relies on a close partnership between play and leisure staff and other services.

- Develop contacts with local partner agencies and the Community Safety manager, as well as your local authority anti-bullying lead.
- Collaborate with local transport providers to ensure that young people travel to and from the activity safely.

Partnership with fathers, mothers and carers

- In many cases, partnership with parents will be key to success. Make sure they know that bullying is unacceptable in the setting.
- Parents need to know how to report any concerns about bullying.

- Parents of children who bully others may need support in addressing that behaviour (see Training Resources for possible sources of support).
- With the consent of the young person involved, it will usually be helpful to involve parents in developing strategies for responding to bullying.
- Where there are safeguarding concerns, parents may be contacted without the consent of the young person involved, in line with the organisation's Safeguarding Policy.

Environment

Consult young people on spaces where they do not feel safe and rearrange equipment or supervision patterns to eliminate these. Managing the environment can help reduce bullying. Provide quiet spaces where young people can be guaranteed time to themselves or spaces to act as 'social havens.²⁸ In a noisy environment where sensory stimuli can overwhelm some young people with special needs, it is helpful to provide chill out zones.

"Bullying is made worse by kids watching and shouting for a fight. Other people join in the fight and it gets bigger". Male 13

Responding to bullying

When bullying does occur, **a clear consistent response is essential**. There are many different ways in which staff can respond to bullying, however the goals of any intervention should always be the same:

- To make the victim safe.
- To stop the bullying, and change the bully's behaviour.
- To make clear to every other young person that bullying is unacceptable.
- To learn lessons from the experience that can be applied in future.

If bullying is reported, the member of staff to whom it is reported should immediately investigate so as to understand the nature of the concern. Where there is evidence they should contact the anti-bullying lead or manager. Bullying is complex behaviour and if it is not clear who the perpetrator is, it may be more productive to focus on the future than to spend time while each party denies it. In such cases steps could be taken to agree with the young people how they will behave in future.

Support the young person who is bullied

The starting point for any intervention should be to talk to the person who has been bullied, establish what has happened, and agree a way forward:

- Make time to listen to the young person who has been bullied calmly, using effective listening techniques.
- Take bullying seriously and avoid telling young people to 'just ignore it'.

Skills for effective listening

Invite and encourage talk.

Consider your body language - sit down, make eye contact.

Return and clarify what the young person tells you.

Be comfortable with silence.

Summarise the problem.

Encourage the young person to come up with ideas about next steps.

- Agree an action plan with his or her consent.
- Avoid humiliating the victim by taking actions which make them seem weaker, powerless or a 'grass'.
- Help the victim become more resilient, for example by building up their self-confidence, emphasising their strengths and helping them to develop protective friendships.
- Cyberbullying can be traced and tracked to find proof of the bullying so it becomes less of a question about one person's word over another.

Change the emotional environment

Address any prejudice exhibited with the whole group – whether within the play or leisure activity or outside it. If a group of young people are behaving in a prejudice driven way – perhaps against disabled people or in a racist or homophobic way – this needs to be addressed with the whole group.

Work with the bullying child or young person

Work with the bullying child or young person to help them understand their behaviour, and its

effects on others. The overall goal is to ensure the bullying stops and the bully's behaviour changes:

- Make it clear that it is the behaviour that is 'bad', not the young person.
- How does bullying make them feel? Why do they need to do this?
- Help young people to find other ways than bullying to feel recognised and to manage their emotions. Is there a warning moment before they 'kick off'? What skills can be used before it all becomes 'too much'? Are there patterns to this behaviour – for example on certain days or situations?
- Try to elicit some understanding of the feelings of the victim, and challenge any prejudice such as racism. Prejudiced views might be shared among the community in which they live or be driven by anxieties about identity and territory. Young people may adopt these views in order to be accepted into a group. By engaging with these concerns rather than dismissing them, it may be possible to help all the young people as well as the one leading bullying.
- How can this person make amends or compensate the victim for the distress caused? Can they offer some ideas?

Robbie tells his story: 'At swimming they would hold me under the water until I thought I was going to drown, I couldn't breathe, they just let me go as I was going limp. The bullying happened everywhere – on the way to the pool there was a dark path with a ditch – they used to knock me into the ditch so I got all wet and muddy. They said I was gay after I accidentally picked up someone else's rucksack. It looked like mine. That made everyone move away from me in the changing room. The swimming teacher did not seem to notice. It went on for ages. It was the worst year of my life.'

Robbie has now received support from his local authority anti-bullying team and has trained as a Buddy to help others. He loves swimming.

- Many people who bully others have been victims at some point themselves, and may still be one. These cases might be more complex and 'bully victims' as they are known may need professional help and counselling.
- Avoid granting the bully hero status, or marginalising them so that you have no influence.

The response to bullying may need to take account of what works best – for example, boys report that the use of a red and yellow card system is popular as a warning. Girls recommend talking and listening.

Sometimes a young person who bullies will be relieved to change their behaviour because they have been uncomfortable with it. They may have been pressured by a group into behaving this way. Others may alter their behaviour because they understand the harm they have caused and wish to change.

Monitor and record

Bullies will often appear to comply – but may still bully someone else, or bully more secretively so that they do not get caught. They can appear to comply because of strong controls strictly enforced, but it is unclear whether or not their behaviour and prejudices have really changed. So consider whether your intervention has secured lasting change and check from time to time.

- Monitor the situation.
- Record any bullying incidents and action taken.
- Report back to the victim.
- Follow up, discreetly, with the victim to make certain the bullying has actually stopped, and that they feel safe.
- Use an incident as a learning opportunity for everyone.
- Pass any concerns about a young person to other staff and volunteers who may be taking over.
- Raise awareness and empathy for young people who are looked after and those who are carers to reduce the bullying they experience.
- Liaise with residential care managers on antibullying initiatives for young people in care.
- Work closely with the Community Safety Team to identify neighbourhood danger spots.

Check your practice

- Do you make sure that individuals are not ridiculed in front of others?
- Do you notice if one young person or a group is being targeted?
- Do you look at seemingly small incidents to see if there is a pattern?
- Do you know where to get help if a serious case of bullying emerges?
- Do you ensure you never leave young people completely unsupervised?

 Provide relevant information on severe bullying to the appropriate school or College so that they can take steps to protect a young person if necessary.

Responding to serious or persistent bullying

Sometimes bullying involves a specific serious incident, such as a serious physical or sexual assault. Bullying might persist despite attempts to intervene. In this kind of situation, a different response may be required, but the goals of the intervention remain the same: to make the victim safe and to stop the bullying behaviour.

The anti-bullying policy should set out a clear process of escalation for dealing with serious and persistent bullying, explaining the roles of the antibullying lead, other members of staff, parents and young people in making decisions.

Whatever action is taken, staff involved should make sure that all bullying incidents and actions are recorded.

Working with Partners

If a serious incident or persistent pattern of bullying occurs, staff should engage with other practitioners to agree a joined up response. Schools, colleges, and the community safety team may have a role here. Schools have a power under Section 89 (5) of the Education and Inspections Act (2006) to impose sanctions for bad behaviour which takes place out of school and it may be appropriate for these to be part of a joined up response. Where staff are unsure about how to deal with particularly serious or persistent bullying, partner agencies such as the police, the local authority anti- bullying lead and other organisations such as anti-bullying charities may be able to provide advice and support.

Resolving Conflicts

Even when bullying has been serious or persistent, the most effective response may be to resolve matters between the victim and the bully. Consider using conflict resolution or restorative justice techniques to help young people understand how each other feels, make amends and move on, but only if both parties agree to this approach.

Asking a child or young person to leave

In exceptional cases where all attempts to resolve persistent bullying behaviour have proved unsuccessful and action is needed to make the victim safe, it may need to be necessary to ask a the bullying child or young person learner to leave the group/club. Young people who are the victims of bullying should never be asked to leave for their own protection

Involving the Police

Bullying behaviour may involve criminal offences, such as assault, theft, criminal damage, harassment offences, misuse of communication offences, hate crime offences or sexual offences. Where bullying is particularly serious or persistent, it may be necessary – in order to protect the victim or get the bully to change their behaviour – to involve the police in dealing with offences that have been committed. The anti-bullying lead should make the decision as to whether to involve the police, with the support and consent of senior management.

Bullying as a Safeguarding Issue

Under the Children Act 1989 a bullying incident should be addressed as a child protection concern

when there is 'reasonable cause to suspect that a child – is suffering, or is likely to suffer, significant harm'. As such, it will sometimes be appropriate to report bullying incidents to social services child protection officers. In making this decision, staff should follow the group or organisation's safeguarding procedures. Further guidance on making this kind of decision is contained in the document *What to do if You're Worried if a Child is Being Abused*.²⁹

A young person may be bullying because of problems in his or her life, for example, it is not uncommon for young people to disclose domestic violence when you talk to them about bullying.

Supporting the victim


In order to make the victim feel safe, he or she may need further support while bullying is being dealt with, or after it has stopped. Trained peer supporters can be asked to support a victim, and a sympathetic adult will need to monitor carefully how the young person is doing.

'They always said I was fat and a slag. I felt I must've deserved it. I began to believe it cos of how I looked. Then I was asked to be a Peer Supporter, they help children who are being bullied. I didn't think I could do it at first. But then all of a sudden I got the confidence to stand up for myself. I joined a sports club and made new friends, I got fit as well. Through my training I began to understand more about how to stand up to bullies and I help out at the sports club too.' Girl, 16

How do we know our actions have been successful?

Regular consultation with young people is the most effective way to find out if anti-bullying interventions are working, and young people feel safe. There are three key questions to ask about intervention:

- Does the victim feel safe?
- Did the bully's behaviour change? What have we learned?



Further information, advice and support

Anti-Bullying Alliance

www.anti-bullyingalliance.org.uk

For a description of ways to enable participation for children and young people with special needs http://www.anti-bullyingalliance.org.uk/ downloads/pdf/youngvoice_participation.pdf.pdf

BECTA: For more information on cyberbullying www.becta.org.uk/safeguarding.php.

CEOP (The Child Exploitation Online Protection

Centre): Hosts the Young people's online charter and is responsible for safety on the internet. There is advice for parents and carers and for young people http://www.ceop.gov.uk.

Childnet: For information and materials on a range of online safety aspects such as social networking, being a good digital citizen, and cyberbullying http://www.digizen.org/cyberbullying.

Childnet also offers activities, posters and materials on http://www.kidsmart.org.uk.

EACH (Educational Action Challenging

Homophobia): Provides training for local authorities to challenge homophobic bullying: www.eachaction.org.uk. EACH also provides a national helpline for young people experiencing homophobic bullying: Tel: 0808 1000 143. **Leap:** Offers training and workshops in confronting conflict and hosts the Academy for Youth and Conflict for formal training leading to qualifications for staff http://www.leaplinx.com.

Mencap: The Don't Stick it, Stop It! campaign contains stickers and useful materials, such as line animations and video clips, which can be used for training/awareness purposes www.mencap.org.uk/dontstickit.

National Youth Agency

www.nya.org.uk

NSPCC: Offers a wide range of advice and support in this area, including what to do when a child may disclose a further problem such as domestic violence or neglect. Visit www.nspcc.org.uk.


Play England www.playengland.org.uk

Sport England www.sportengland.org

Stonewall: Information on tackling homophobic bullying www.stonewall.org.uk.

Transforming Conflict: For information on restorative practices and training http://www.transformingconflict.org.

A more comprehensive list including ideas for training and suggestions for developing policies is available in the training resources as part of this suite of guidance³⁰.



This guidance was funded by DCSF, and developed by 4Children, Youthworks, and Young Voice, supported by an Advisory Group. We would like to thank the Advisory Group for their considerable assistance, including:

NSPCC	Ν
Parentline Plus	F
Play England	L J
Anti-Bullying Alliance	R
Childnet	J
ChildLine	J
ATCO, West Sussex County Council	
National Youth Agency	
Greenwich Leisure Ltd	
Action for Children	
BECTA	
MENCAP	
Association of Colleges	
Anti-Bullying Alliance	
Sport England	
	Parentline PlusPlay EnglandAnti-Bullying AllianceChildnetChildLineATCO, West Sussex County CouncilNational Youth AgencyGreenwich Leisure LtdAction for ChildrenBECTAMENCAPAssociation of CollegesAnti-Bullying Alliance

We would also like to thank: Toni Bretell Rebecca Calnan Fiona Ellis Nors Jackson Finn McKay, Anti-Bullying Coordinator, Cambridge Education@lslington John Mitchell – Learning Space Rhiannon Prys Owen John Stead Jenny Drew, EACH



You can download this publication or order copies online at <u>www.teachernet.gov.uk/publications</u>

Search using ref: DCSF-00450-2009

Copies of this publication can be obtained from: DCSF Publications PO Box 5050 **Sherwood Park** Annesley Nottingham NG15 0DJ Tel: 0845 60 222 60 Fax: 0845 60 333 60 Textphone: 0845 60 555 60 Please quote the ref: 00450-2009BKT-EN ISBN: 978-1-84775-406-6 © Crown copyright 2009 Extracts from this document may be reproduced for non-commercial research, education or training purposes on the condition that the source is acknowledged. For any other use please contact *hmsolicensing@opsi.gov.uk*